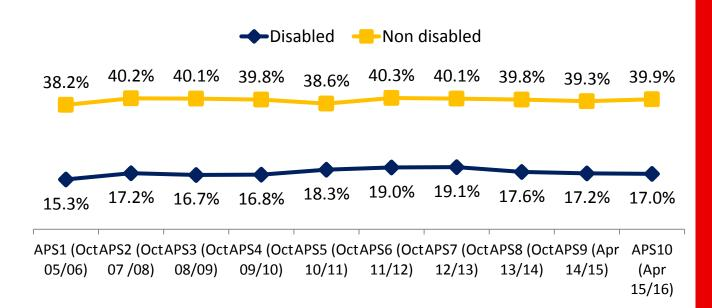
#### **April 2015 - April 2016**



This factsheet shows the proportion of disabled people taking part in sport based on the data from Active People 10 April 2015 - 2016.

#### Once a week participation (30 minutes of moderate intensity)



# Once a week participation (30 minutes of moderate intensity) by impairment

Impairment	Current participation rate	Change since baseline* (2011)	Change since last wave (Apr 14/15)
Visual impairment	10.4%	2.7% Decrease	1.4% Decrease 👢
Hearing impairment	9.7%	1.9% Decrease	0.4% Decrease 👢
Physical impairment	16.2%	1,5% Decrease	0.1% Decrease 👢
Learning disability	14.2%	1.5% Decrease	0.4% Decrease 👢
Mental health	15.3%	1.6% Decrease	0.1% Increase 🛖
Autistic Spectrum Disorder	19.1%	0.1% Decrease	1.4% Increase 🛖
Other	16.2%	3.3% Decrease 🔱	1.3% Decrease 👢

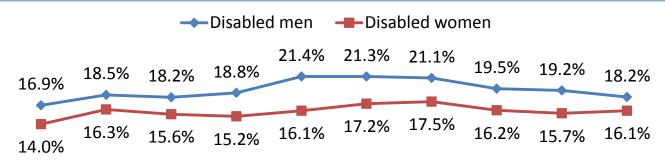
\*impairment question only added to survey in 2011

#### **April 2015 - April 2016**



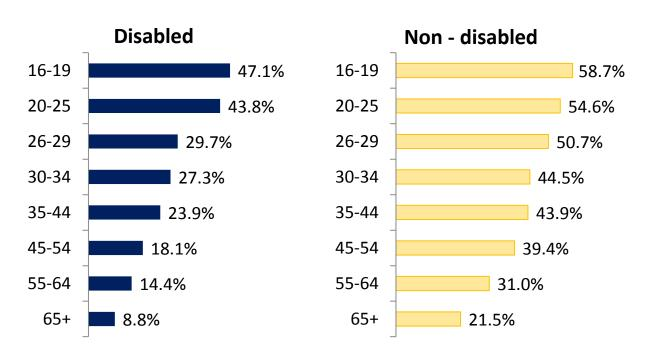
This factsheet shows the proportion of disabled people taking part in sport based on the data from Active People 10 April 2015 - 2016.

#### Once a week participation (30 minutes of moderate intensity) by gender



APS1 (OctAPS2 (OctAPS3 (OctAPS4 (OctAPS5 (OctAPS6 (OctAPS7 (OctAPS8 (OctAPS9 (Apr APS10 05/06) 07 /08) 08/09) 09/10) 10/11) 11/12) 12/13) 13/14) 14/15) (Apr 15/16)

#### Once a week participation (30 minutes of moderate intensity) by age

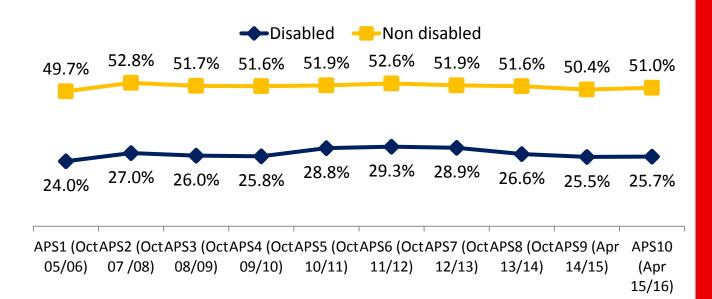


#### **April 2015 - April 2016**



This factsheet shows the proportion of disabled people taking part in sport based on the data from Active People 10 April 2015 - 2016.

#### Once a month participation (any sport, any duration)



#### Once a month participation (any sport, any duration) by impairment

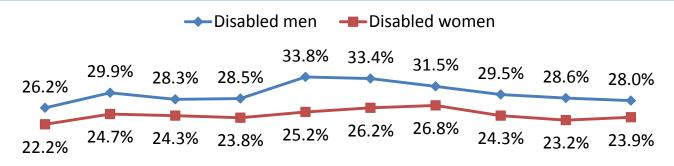
Impairment	Current participation rate	Change since baseline (2011)	Change since last wave (Oct 13/14)
Visual impairment	17.1%	4.5% Decrease 👢	1.3% Decrease 👢
Hearing impairment	17.1%	2.2% Decrease	0.1% Decrease 👢
Physical impairment	24.6%	3.4% Decrease	0.1% Decrease 👃
Learning disability	21.9%	3.8% Decrease 👢	0.7% Increase 🛖
Mental health	24.7%	3.5% Decrease 👃	0.7% Increase 👚
Autistic Spectrum Disorder	28.7%	2.9% Decrease 👢	2.8% Increase 👚
Other	25.8%	5.4% Decrease 🔱	0.1% Increase

#### **April 2015 – April 2016**



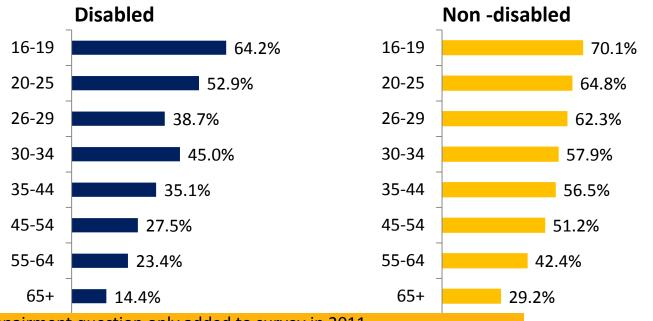
This factsheet shows the proportion of disabled people taking part in sport based on the data from Active People 10 April 2015 - 2016.

#### Once a month participation (any sport, any duration) by gender



APS1 (OctAPS2 (OctAPS3 (OctAPS4 (OctAPS5 (OctAPS6 (OctAPS7 (OctAPS8 (OctAPS9 (Apr APS10 05/06) 07 /08) 08/09) 09/10) 10/11) 11/12) 12/13) 13/14) 14/15) (Apr 15/16)

#### Once a month participation (any sport, any duration) by age



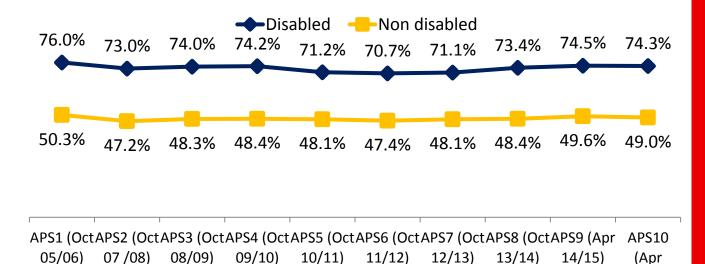
\*impairment question only added to survey in 2011

#### **April 2015 – April 2016**



This factsheet shows the proportion of disabled people taking part in sport based on the data from Active People 10 April 2015 - 2016.

#### No sport participation (any intensity, any duration in the last month)



No sport participation (any intensity, any duration in the last month) by

# No sport participation (any intensity, any duration in the last month) by impairment (\*increase is negative as it's non-participation)

Impairment	Current participation rate	Change since baseline (2011)	Change since last wave (Oct 13/14)
Visual impairment	82.9%	4.5% Increase 🛖	1.3% Increase 🛖
Hearing impairment	82.9%	2.2% Increase 👚	0.1% Increase
Physical impairment	75.4%	3.4% Increase 🛖	0.1% Increase 🛖
Learning disability	78.1%	3.8% Increase 🛖	0.7% Decrease 👃
Mental health	75.3%	3.5% Increase 👚	0.7% Decrease 🔱
Autistic Spectrum Disorder	71.3%	2.9% Increase 1	2.8% Decrease
Other	74.2%	5.4% Increase 🛖	0.1% Decrease

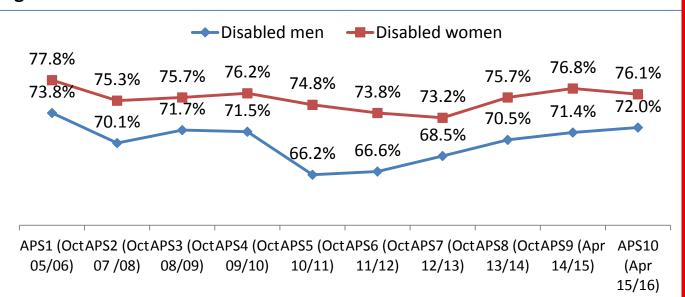
\*impairment question only added to survey in 2011

#### **April 2015 – April 2016**



This factsheet shows the proportion of disabled people taking part in sport based on the data from Active People 10 April 2015 - 2016.

# No sport participation (any intensity, any duration in the last month) by gender



#### No sport participation (any intensity, any duration in the last month) by age

