

## **PE and School Sport**

The Annual Report 2023

### **About the Youth Sport Trust**

The Youth Sport Trust is a children's charity founded in 1995 to harness the power of play and sport in children's education and development.

Our **vision** is a future where every child enjoys the life-changing benefits of play and sport

Our **mission** is to equip educators and empower young people to build bright futures

**Together** we create opportunities for everyone to belong and achieve

Read our 2022-35 Inspiring Changemakers, Building Belonging strategy: www.youthsporttrust.org/strategy



### This report

In 2022, as part of the development of our new strategy, the Youth Sport Trust brought together in one place the latest research, evidence and insight on the importance and impact of Physical Education (PE), school sport and physical activity. The 'PE and School Sport Report' highlighted the issues facing children and young people today and reinforced the need to raise public awareness of these issues to inform and stimulate action. The world is changing rapidly, and we need new thinking and solutions if we are to protect and nurture the health and happiness of the next generation.

We made a commitment to publish this report on an annual basis in support of the three objectives of our 2022 – 2035 strategy: Urgent Action, Generational Shift and Societal Change. These annual reports will complement our 'Class of 2035' insight report which has been published every 5 years since the charity's 20th anniversary in 2015.

This report will track awareness and attitudes to PE, school sport and physical activity over the next ten years. We hope it will build a true "state of the nation" picture for those working in this space, but also for parents and carers, policy makers and other public influencers who can become changemakers for PE, school sport and physical activity.

## Introduction from our CEO



I am delighted to share our latest PE and School Sport Annual Report with you. This provides a detailed insight into the current state of PE, school sport and physical activity.

We share this with you at an incredibly important time for the wellbeing and development of the nation's children. Too many are missing out on the life changing benefits of play and sport, and there is a crisis in young people's physical and mental health, worsened by the lingering effects of the Covid-19 pandemic and the cost of living crisis.

As a result, our charity's mission feels more important than ever, as does our commitment to challenging the status quo and striving for a brighter future. Rather than despondence, the scale of the challenges facing young people makes us more resolute and determined to improve their life chances.

This report brings together a huge amount of new research and data. You will read about the current state of PE, school sport and physical activity in schools, and in turn the lives of children and young people. It looks at the state of play from the perspective of teachers and parents, giving us a better understanding of the value and importance they put on children's physical activity. It expands to cover some broader themes including the value of wellbeing, the challenges of the digital age, and the impact of inequalities on activity levels. Finally, it looks at evidence and research from across the world to enable us to place domestic levels of activity within a global context.

I would like to thank the many organisations, institutions and academics whose evidence and insight has contributed enormously to the development of this report. Specific thanks should go to Sport England for their continued partnership including the support of funding from The National Lottery. With their help we are able to collaborate across the sector and beyond.

I am proud to introduce this report to you on behalf of the Youth Sport Trust. We hope it helps inform policy and practice and reinforces the value and importance of PE, physical activity and sport in schools in the education and development of young people.

1110h

Ali Oliver MBE Chief Executive Officer, Youth Sport Trust

### **Key Definitions and Methodology**

#### **Key Definitions**

#### **Physical Education (PE)**

The National Curriculum subject. Learning to move and moving to learn. Teaching and learning is planned and progressive and makes explicit reference to physical development, whilst contributing to social, mental and emotional skills.

#### Sport

A game, competition or activity needing physical effort and skill that is played or done according to rules in which an individual or team competes against others. In school it can form part of an enrichment offer and can be intra or inter-school.

#### **Physical Activity**

Physical activity is defined as any bodily movement produced by skeletal muscles that requires energy expenditure and can be done at a variety of intensities, and accumulated through work, domestic chores, transportation or during leisure time, or when participating in sport, walking, cycling, active recreation, and active play<sup>1</sup>.

#### **Sedentary Behaviour**

Sedentary behaviour is defined as any waking behaviour while in a sitting, reclining, or lying posture with low amount of energy used<sup>1</sup>.

#### Methodology – report coverage and data notes

This report draws on the latest evidence from across the UK as well as insight from international sources. Whilst a large proportion of the discussion references data from England (using Sport England's Active Lives – Children and Young People Survey), we have incorporated available data from home countries and beyond wherever possible.

Unless otherwise stated, where we refer to 'parent' data, this has been collected from parents of children aged 18 or under within Great Britain by YouGov Plc on behalf of Youth Sport Trust.

Evidence on teacher's attitudes refers to data collected from teachers in England by Teacher Tapp, also on behalf of Youth Sport Trust.

Where data from previous reports is available, comparisons are included. Maintaining a line of sight on this data is essential if we are to understand trends over time and societal changes.

This report is fully referenced to enable further reading and investigation of the topics raised.

### State of the Nation – at a glance

Our children are...



#### Unhappier

97% of teachers are concerned about the mental health of young people in their school.

The number of children in England needing treatment for mental health problems has risen by 39% in a year.

18% of children aged 7 to 16 have a probable mental disorder.

45% of parents are concerned about their child's mental health.



#### **Unhealthier**

73% of teachers are concerned about the physical health of young people in their school.

Rates of obesity are higher than before the pandemic. In England, prevalence of reception children with obesity is 10.1% and 23.4% for year six children. These are both decreases from last year's data but are still higher than pre-pandemic.



PE, school sport and physical activity bring a wide range of benefits to address these challenges...



**Physical health** 



Mental health



Social wellbeing



**Brain function** 

Schools are uniquely placed to provide opportunities for physical activity for young people, shaping their attitudes to PE, school sport and activity and helping them to develop life-long habits.

### However, we're not unlocking this potential...

#### **Physical activity**

Less than half (47%) of young **people** in England are meeting minimum physical activity levels.

72% of parents are concerned that young people are not getting enough physical activity, however, only 43% of parents are aware that children should be active for 60 minutes or more a day.

54% of children would like to do more exercise or sport than they are currently doing - an increase from 44% in 2014.

### **PE and school sport**

In England, PE hours have fallen in the last decade a reduction of 11.1% from 326, 277 to 290,033 since 2011.

The number of PE teachers in Enaland has also declined in the last 10 years, from 26,005 in 2011 to 23,708, a fall of 8.8%.

Whilst around half (52%) of practitioners feel that PE, school sport and physical activity are seen as priorities within their schools, a quarter (26%) disagree or strongly disagree that this is the case for their schools.

### And the most disadvantaged in society face the highest barriers...

Children and young people from lower income families are less likely to be active, are twice as likely to be living with obesity, and have less positive attitudes towards physical activity.

The gender gap is re-emerging, with a 5% gap between girls and boys classed as active.

Children with disabilities are twice as likely to be lonely compared to their non-disabled peers (72% compared to 36%). They are more likely to feel they have no one to talk to, to feel left out and to feel alone.

Children and young people with Black, Asian and Other ethnicities are the least likely to be active.

Almost half of parents (47%) say that the cost of living crisis has had a negative impact on the number of opportunities their children have to be physically active and take part in sport.

#### What we need is...

#### Urgent action

Build back healthier, happier and more resilient young people and level the playing field for those **most disadvantaged** 

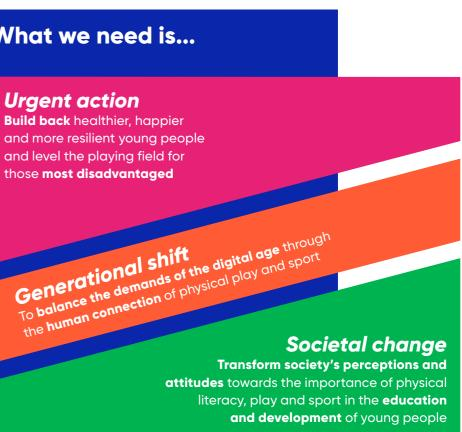


### More distracted

Most parents (78%) believe that children are spending too much time online and not enough time with each other in person.

**Over 3 in 5** (62%) of parents believe that digital distractions mean that their children are spending less time being active.

Almost half (46%) of 7-8 year olds and 38% of 9-11 year olds agree they spend more time online or watching TV than they do talking to their family.



## **Contents**

Why PE, school sport and physical activity matter	08
Current activity levels and attitudes to sport and play	11
Young people's wellbeing	18
Deepening inequalities	21
Digital distractions	28
PE, sport and physical activity – the role of schools	32
What next?	38
Further reading	40
References	41

Why PE, school sport and physical activity matter

## Why PE, school sport and physical activity matter

#### A young person who is physically active and plays sport on a regular basis will have better...



#### **Physical health**

- > Cardiovascular fitness
- > Healthy weight
- > Strength
- > Co-ordination
- Energy levels



#### Mental health

- > Happiness
- Resilience
- Equipped to tackle anxiety and stress
   Improved mood
- through release of 'feel good' endorphins



#### Social wellbeing

- > Less lonely
- More trusting
   Improved communication and teamwork skills



#### **Brain function**

Evidence shows **being physically active** impacts on progress and achievement. It **improves the brain** by stimulating growth in the part responsible for **learning** and **memory**. Young people's **ability to concentrate** also improves after physical activity

#### PE, school sport and physical activity helps...

#### Make young people healthier

Evidence shows that physical activity can help children's: cardiovascular fitness, muscular fitness, cardiometabolic health, bone and functional health, cognitive function and weight status<sup>2,3</sup>. Maintaining physical activity through to adulthood significantly reduces the risk of cardiovascular disease and improves mental health, compared to those not maintaining recommended physical activity levels<sup>4</sup>. Evidence suggests that being active also aids sleep. A recent study conducted with Spanish children found better sleep efficiency among school children who regularly perform some kind of physical sports activity<sup>5</sup>.

#### Make young people happier

Evidence shows a positive association between activity levels, mental wellbeing and resilience. Children who are regularly active have higher levels of wellbeing compared to those who are not<sup>6</sup>. Physical activity interventions are associated with significant reductions in depressive symptoms in children and adolescents<sup>7</sup>. Notably, participation in team sport in particular is associated with fewer mental health difficulties for children and adolescents compared with both participation in individual sport and non-participation in sport<sup>8</sup>.

## Why PE, school sport and physical activity matter

Reducing sedentary time in young people can also have benefits on their wellbeing. A recent observational study concluded that adolescents who spent less time being sedentary had reduced depressive symptoms, which may improve future health<sup>9</sup>.

Children who are more active are also less likely to often or always feel lonely compared with those who are less active<sup>6</sup>. School sport in particular positively influences young people's feelings of belonging to their school<sup>10</sup>. Extra-curricular activities have been shown to increase young people's confidence to interact with others<sup>11</sup>, improving social wellbeing.

#### Develop young people's readiness to learn

91% of primary and 63% of secondary aged pupils say being active helps them learn<sup>12</sup>. A review of academic literature completed in 2022 by the Youth Sport Trust Research and Insight team<sup>13</sup> highlighted the important role that quality physical activity and PE can play in supporting children in school. There are positive links between physical activity levels and academic attainment<sup>14</sup> and emotional regulation<sup>15</sup>. Specifically, PE or school-based physical activity is positively associated with academic performance in children<sup>16</sup>. Making lessons more physically active increases children's attention and engagement in other lessons and improves their overall academic achievement whilst also improving classroom behaviour<sup>17,18,19,20,21,22,23</sup>. Physical activity can enhance cognitive function, brain structure and function<sup>24,25</sup> as well as improving accuracy in visual working memory and inhibitory control<sup>26</sup>.

#### The unique role of schools

Through universal provision, regardless of ability or affluence, schools are able to play a unique role in providing opportunities for physical activity for young people in shaping their attitudes to PE, school sport and physical activity and in helping develop life-long positive physical activity habits<sup>27</sup>. At a time when children and young people are facing some of the biggest challenges in a generation, there has never been a greater opportunity for PE, school sport and physical activity to help to address some of these issues.

Widespread physical inactivity is a major economic burden to national health systems and to the economy worldwide<sup>1</sup>. Obesity is estimated to cost the UK £58 billion a year<sup>28</sup> and mental health problems cost the UK economy at least £117.9 billion per year<sup>29</sup>.

Childhood is the time to address this issue for future generations by nurturing a lifelong enjoyment and engagement in sport and physical activity.



of young people in England are meeting minimum physical activity levels<sup>6</sup>, similar levels are found for Wales<sup>30</sup>, but data suggests children and young people in Scotland are more active<sup>31</sup> 72%

of parents are concerned that young people are not getting enough physical activity, however, only 43% of parents are aware that children should be active for 60 minutes or more a day<sup>32</sup>

**54%** of children would like to do more

exercise or sport than they are currently doing – an increase from 44% in  $2014^{33}$ 

**73%** of teachers are concerned about the physical health of young people in their school<sup>34</sup>

**Over half of parents** would support a national campaign to promote the importance of 60 active minutes<sup>32</sup> 83%

**of parents** say that sport and play are an important part of every young person's education and development<sup>32</sup>

#### Activity levels remain worryingly low and the physical health of children is a concern.

The Chief Medical Officers (CMO) of England, Scotland, Wales and Northern Ireland published the latest physical activity guidelines in 2019<sup>35</sup>. Their report drew on global evidence and expertise to present guidelines for all age groups. They advised that children and young people aged 5 to 18 should engage in moderate to vigorous intensity physical activity (MVPA) for an average of at least 60 minutes per day across the week<sup>35</sup>.

Since the launch of Sport England's Active Lives (Children and Young People) survey in 2018, consistently more than half of young people in England have failed to meet the CMO guidelines. In 2022, their report showed activity levels have generally returned to pre-pandemic levels having increased from 45% in 2019/20. However still only 47% of young people are meeting the CMO guidelines<sup>6</sup>. 30% of children are doing less than 30 minutes a day<sup>6</sup>. In Wales activity levels are similar with 36% of pupils reporting no frequent participation in organised sport outside the curriculum<sup>30</sup>. Data suggests that young people in Scotland are more active, with 71% of children aged 5 to 16 doing at least 60 minutes of activity on average in the previous week and only 10% of young people reported less than 30 minutes of activity a day<sup>31</sup>. The latest Young Persons' Behaviours and Attitudes survey in Northern Ireland (2019) assessed children's activity against a previous version of the CMO guidelines which recommended that children were active for 60 minutes every day, not on average across a week. Using this definition, it found that just one in ten young people were involved in moderate to vigorous physical activity<sup>109</sup>. The more recent North and South Ireland Physical Activity Report card shows that progress is being made with overall physical activity, school and physical education indicators increasing. It must be noted that across the home countries, surveys use different measures to establish activity levels.

In addition to low levels of physical activity, sedentary time amongst young people is increasing. Accelerometer data from a study in Bristol has found that although children's moderate to vigorous intensity physical activity levels have returned to similar levels to those pre-pandemic, weekday sedentary time still remains higher than pre-pandemic by an average of 13 minutes per day<sup>36</sup>.

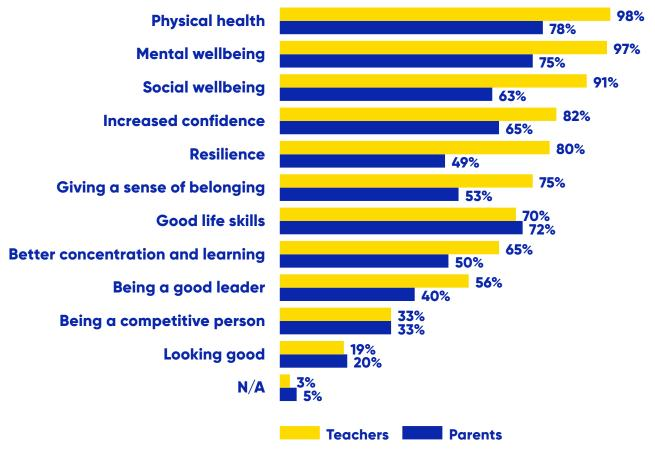
Rates of obesity are higher than before the pandemic<sup>37</sup>. In England, prevalence of reception children with obesity is 10.1% and 23.4% for year six children. These are both decreases from last year's data but are still higher than pre-pandemic<sup>37</sup>. Similar figures are found in Wales with 12.6% of children categorised as obese<sup>38</sup>. The latest Scottish health survey found in 2021 the highest recorded proportion of children at risk of obesity at 18%<sup>31</sup>. In Northern Ireland over a quarter of children aged 2-15 years old are reported to be overweight (20%) or obese (6%)<sup>39</sup>.

Over a quarter (27%) of teachers are 'concerned' or 'very concerned' about the physical health of young people in their school with a further half (47%) being 'slightly concerned'<sup>34</sup>. Teachers working in less affluent areas have higher concerns than those teaching in schools in more affluent catchments.

## Teachers and parents value PE, school sport and physical activity and recognise the benefits for young people.

Recent research conducted by the Youth Sport Trust surveying parents<sup>32</sup> and teachers<sup>34</sup> in Great Britain shows that they are clear and positive about the benefits that sport and play can give to young people. Teachers are seeing first-hand the difference that it can make to many key educational outcomes. Parents too recognise the benefits of sport and play to young people and awareness seems to be increasing. Compared to last year<sup>40</sup>, there are significant increases in the number of parents who say that sport and play gives a sense of belonging (46% last year to 53% this year), that it helps them be good leaders (33% last year to 40% this year) and that it helps them be competitive (25% last year to 33% this year).

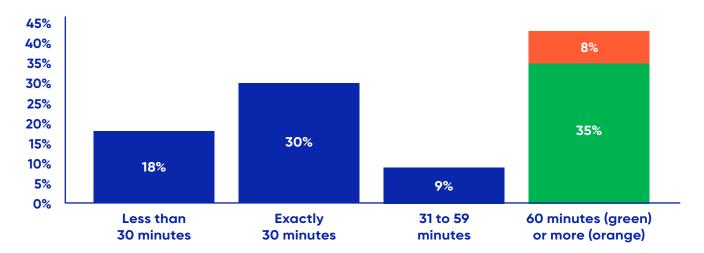




Parents see the value of play and sport, with 83% of parents agreeing that it is an important part of every young person's education and development and two thirds (66%) believing that physical activity is important to them as a family<sup>32</sup>. The majority (92%) of parents believe that sport and play should be fun. Nearly two thirds (63%) encourage their children to be active and play sport<sup>32</sup>.

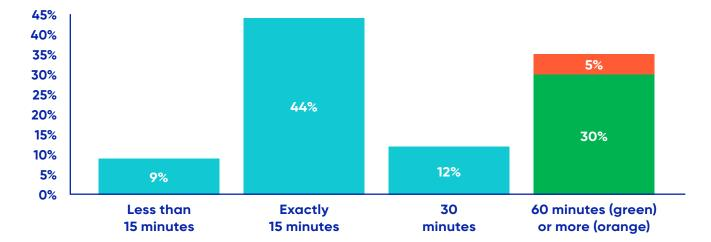
#### Teachers and parents' awareness of the CMO guidelines remains low.

72% of parents say they are concerned young people are not getting enough physical activity, but this is against a backdrop of almost half of parents (48%) believing that children should only be active for 30 minutes a day or less<sup>32</sup>. Parental awareness of the CMO activity guidelines has stagnated with only 43% of parents of children under 18 thinking children should be being active for at least 60 minutes, which is a similar level to last year<sup>40</sup>, and below the levels seen in 2021 (48%)<sup>41</sup>. Despite the value parents place on wellbeing and physical activity, more work still therefore needs to be done to increase parental awareness of the CMO guidelines.



## The amount of daily physical activity parents think that 5 to 18 year old children should be doing per day

Interesting, awareness is low for educators too with only 35% of teachers believing that children should be active for 60 or more minutes a day and over half of teachers (52%) saying that children should be active for 30 minutes a day or less<sup>34</sup>.



## The amount of daily physical activity teachers think that children should be doing per day

Parents are increasingly calling for a national campaign to promote the importance of 60 active minutes a day for children with over half (51%) saying they would support one<sup>32</sup>. Almost a third (31%) would like to see their child's school making a pledge to get children more active in school<sup>32</sup>.

#### Young people's perceptions, attitudes and experiences

54% of children would like to do more exercise or sport than they are currently doing – up from 44% in 2014<sup>33</sup>. In Wales this is even higher with 93% of pupils having a demand to do more sport<sup>30</sup>. Qualitative interviews conducted with children as part of the State of Child Health in the UK report<sup>42</sup> asked young people what made them feel happy, healthy, and well. The top theme that emerged was exercise, hobbies and extra-curricular activities. This was the top theme across England, Wales, Scotland and Northern Ireland.

However, in England, fewer children are reporting positive attitudes towards sport and physical activity than pre-pandemic<sup>6</sup>. This is a concern as there is unsurprisingly an association between those who show more positive attitudes towards being active and activity levels<sup>6</sup>. Young people's awareness of the benefits they can get from PE and physical activity are also in decline. Compared with six years ago, fewer children agree that PE and physical activity helps them to be healthy or to be fit and less than half of children recognise other associated benefits such as confidence (46%) or good social and team building skills (34%)<sup>33</sup>.

#### Young people's experience of PE

PE lessons are valued by young people, with 86% agreeing that they are important<sup>33</sup>. Youth Sport Trust Girls Active data shows that 83% of boys and 63% of girls report that they like PE<sup>43</sup>. Unfortunately, for girls this has dropped from 70% in the previous academic year<sup>44</sup>.

Youth voice is important, as we know that it can increase engagement, but young people do not feel that they are being listened to, especially at school<sup>45</sup>. Many young people want a greater say in the activities they do in PE and after school clubs. The School Sport Survey in Wales found that pupil preference influences only half of PE and extra-curricular sport offers<sup>30</sup>. Recent data from children and young people in England demonstrates that 56% of boys and 47% of girls feel they would like to have a say in the activities they do in PE and in after school clubs<sup>43</sup>.

Evidence shows that young people enjoy PE when they feel competent, in control and supported by others<sup>46</sup>. It is suggested that young people would enjoy PE more if teachers provide choice of activities and allow young people to make their own decisions based on their personal needs<sup>46,47</sup>. In addition, relationships within pupil groups as well as relationships between pupils and the teachers were also found to be instrumental in the extent to which young people enjoy PE<sup>46</sup>.

#### What's needed

The Youth Sport Trust has young people's voice at its heart. We passionately believe if we are to tackle the barriers to PE, school sport and physical activity, and maximise its positive impact on their lives we must put their voice at the centre of our insight, programme development and decision making.

Children and young people get enormous benefits from being active, but levels of activity are too low. This is having a detrimental impact on their health and happiness and demands urgent action. We need to build a system that provides young people with opportunities to be active each and every day, from early years right through to adulthood. A new approach must be underpinned by a commitment to empowering young people. We should work with them to identify how we can interweave physical activity into their lifestyles, including how we can make PE, sport and informal play in schools fun for everyone. Young people are best placed to tell us what works and we should provide them with the confidence to shape provision for this and future generations.

Young people's wellbeing

## Young people's wellbeing

We are facing a national youth wellbeing crisis. While PE, school sport and physical activity are not a silver bullet, by increasing movement and human connection through play and sport it is possible to balance the negative impact of a changing world and make children's wellbeing a matter of public concern and action.

97%

of teachers are concerned about the mental health of young people in their school<sup>34</sup> **39%** 

The number of children in England needing treatment for mental health problems has risen 39% in a year<sup>48</sup>

**1 in 7 young people** in Wales report clinically significant emotional difficulties<sup>49</sup>

of children aged 7 to 16 have a probable mental disorder<sup>50</sup>

**45%** of parents are concerned about their child's mental health<sup>32</sup>

Not only is there an inconsistent recovery to pre-pandemic levels of children and young people's physical health but also their mental health<sup>51</sup>. This is alarming given that, even before the pandemic, there had been significant declines in young people's wellbeing over the last decade<sup>45</sup>. 11% of children aged 10 to 17 are reported to have low wellbeing<sup>45</sup> and anxiousness amongst primary and secondary aged pupils has increased. More young people are reporting lower happiness levels with their overall health and their happiness with their friends and family<sup>45</sup>. Young people today are also lonelier, with 5.2% of children aged 11-16 saying they often or always felt lonely<sup>50</sup>. This rate doubles for those young people aged 17-22 years<sup>50</sup>.

We are also seeing higher rates of diagnosed mental disorders. 18% of children aged 7 to 16 have a probable mental disorder<sup>50</sup>. This increases to 20% for those aged 11-16<sup>50</sup>. The number of children in England needing treatment for mental health problems has risen 39% in the last year<sup>48</sup>. In Wales, the School Health and Wellbeing survey found that 1 in 7 children reported clinically significant emotional difficulties<sup>49</sup>.

## Young people's wellbeing

Understandably, parents are worried about young people's mental wellbeing, with 45% of parents saying that they are concerned about their child's mental health<sup>32</sup>. Their children's wellbeing is one of the most important factors that parents mention when asked what they would look for in choosing a school – it is the top factor for secondary school choice and second only to location for primary school choice<sup>41</sup>. Almost, two thirds of parents believe that the wellbeing of pupils is more important than their academic attainment<sup>41</sup>.

This concern is echoed within schools, where almost two thirds (65%) of teachers are 'concerned' or 'very concerned' about the mental health of young people in their school, with a further third (32%) being 'slightly concerned'<sup>34</sup>. The picture is particularly stark in less affluent areas with three quarters (75%) in less affluent areas concerned compared to 61% in more affluent catchments. Teachers in secondary schools are also more concerned, with a quarter of secondary teachers (24%) saying that they are very concerned compared to a fifth (19%) of primary teachers<sup>34</sup>.

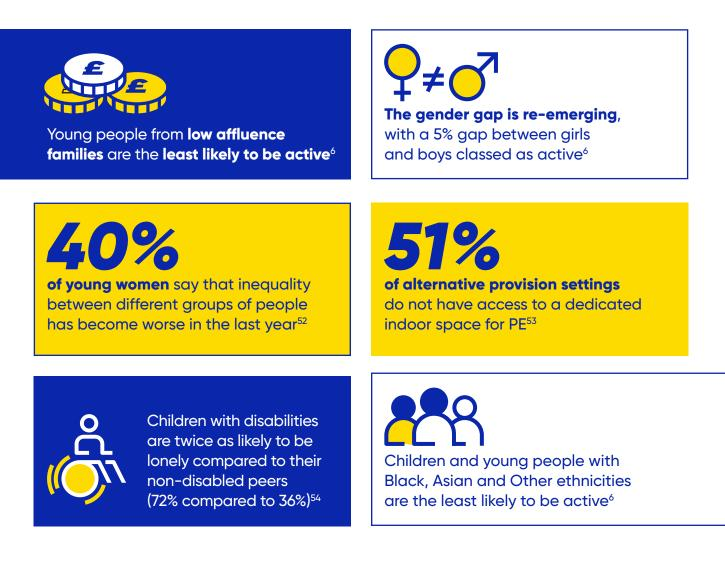
#### What's needed

Today's generation of young people are struggling with declining physical and mental wellbeing. We are vocal about the important role increased access to physical activity has to play in tackling this decline. However, improved wellbeing demands a much broader approach. Young people deserve to see a fundamental shift in policymaking that reflects the importance of wellbeing. A holistic approach is needed across both government and wider society to understand the drivers behind declining wellbeing, and to put solutions at the very heart of policy making. Conversations need to reflect the vast array of issues affecting young people's wellbeing – including physical activity levels, extending to areas such as diet, sleep and loneliness – and explore how we can develop an approach fit for the modern world which empowers young people to grow up happier and healthier.

For many young people, their lived experience, geography, characteristics and family affluence result in deep rooted inequalities and can lead to poorer health and educational outcomes. Alarmingly, some inequalities are still growing, exacerbated by the pandemic and emerging cost of living crisis.

It is important to be aware of the intersectionality between multiple forms of inequality and how this can amplify barriers and challenges for young people who fall into this category, for example, Black young women or children with a disability from an ethnically diverse community.

For some children, school may offer them their only opportunity to take part in sport during their week. It is vital therefore that access to PE and school sport is maintained to address some of these inequalities and prevent poorer health and educational outcomes.



#### The influence of the cost of living crisis

- 85% of parents and carers indicated that they were either very or quite concerned about the cost of living increases impacting on their family and household<sup>45</sup>.
- Over a fifth of young people from poorer backgrounds (21%) think their life will amount to nothing, no matter how hard they try<sup>55</sup>.

The UK continues to face a cost of living crisis. Rising living costs are widening existing inequalities. When it comes to accessing physical activity, people from the lowest socio-economic groups are the most negatively affected<sup>56</sup>. Currently, 4.2 million children (29% of children) are living in relative poverty in the UK<sup>57</sup>. Nearly a quarter (22.5%) of school pupils are entitled to Free School Meals, an increase of 9% from 2021<sup>58</sup>. Family concerns about the cost of living are impacting on daily life<sup>59</sup>.

A Crisis on Our Doorstep<sup>60</sup> is the latest report released by Barnardo's exploring the impacts of the cost of living crisis on children and young people in the UK. Their research found that, 1 in 3 parents said their child's mental health has worsened as a result of the cost of living crisis, an increase from 1 in 4 in October 2022. It also found that half of parents (49%) say they worry their children are missing out on experiencing a normal childhood due to cutbacks while 50% of parents have cut back spending on leisure and social activities to save money.

Children and young people are not immune from these concerns with 73% of young people saying they are worried about their family having less money for things they need<sup>61</sup>.

#### The cost of living crisis is having an impact on young people's activity

- Half (51%) of parents say that challenges associated with the cost-of-living increases have made it more difficult to be active as a family<sup>32</sup>.
- Almost half of parents (47%) say that it has had a negative impact on the number of opportunities their children have to be physically active and take part in sport<sup>32</sup>.
- Almost 4 in 10 parents (39%) say that cost of living increases have had a long-term negative impact on their child's wellbeing<sup>32</sup>.
- 27% of parents said they had struggled with the cost of PE or sports kit over the last year<sup>45</sup>.

Evidence shows that children and young people from lower income families are less likely to be active<sup>6</sup>, are twice as likely to be living with obesity<sup>38</sup>, and have less positive attitudes towards physical activity<sup>6</sup>. Children going to school in the most deprived places in England have the lowest activity levels and this has not recovered to pre-pandemic levels<sup>6</sup>. Additionally, the gap in activity levels between those going to school in the least and most deprived locations has widened. Those from less affluent backgrounds are less confident to take part in physical activity and less likely to see the benefits of PE and being active<sup>33</sup>. They are also twice as likely than their more advantaged peers to feel that they do not belong<sup>62</sup>.

Children from lower income families face more barriers to accessing opportunities to be active, missing out on the associated benefits as a result. They are less likely to participate in sport due to financial barriers<sup>63</sup> and are much less likely to take part in all types of extra-curricular activities, but especially music classes and sport<sup>11</sup>.

Those living in more deprived areas are also less likely to have access to appropriate facilities to be active and are less likely to have access to safe outdoor play spaces<sup>64</sup>. Young people in affluent areas are more than twice as likely to have buildings that are purpose built for or aimed towards young people in their locality than those in deprived areas, where facilities are more likely to be shared<sup>65</sup>.

Schools should be a place to 'level the playing field', offering universal access and opportunities for all. A recent case study research project in Canada, exploring the funding of a school sport programme, highlighted the importance of the school community in supporting low-income students to participate in school sport and the need to reframe school sport to better support low income families<sup>66</sup>. Where schools are unable to offer the provision children need, children feel the effects. For example, schools are offering fewer swimming lessons, with 30% of state primary schools offering fewer than 10 lessons per pupil in the academic year 21-22<sup>6</sup>. In England, a child's ability to be able to swim 25 metres unaided now differs greatly depending on family affluence, with only 35% of those from a low affluence background being able to swim 25 metres unaided vs 76% from a high affluence family<sup>6</sup>. Overall in England, just 72% of children are able to swim 25 meters by the time they leave primary school, the length of most swimming pools. This is a drop of 4% compared to last year<sup>6</sup>.

The cost of living crisis is having an adverse impact on schools and local infrastructure, with secondary schools facing extra costs of up to £500,000<sup>67</sup> and over 50% of school trusts potentially falling into deficit by 2024/25<sup>68</sup>. Between 2010-11 and 2020-21 the total spending on children and young people services fell by £241 million in the most deprived fifth of local authorities, whilst it rose by £228 million in the least deprived local authorities<sup>69</sup>.

To support the delivery of high quality PE and sport provision, primary schools receive the Primary PE and Sport Premium Funding from the government. Evidence shows that it has had positive effects on physical activity provision by increasing the profile of PE and sport as well as the confidence, knowledge and skills of teaching staff<sup>70</sup>. A recent survey conducted by the Youth Sport Trust highlighted schools' reliance on this funding<sup>71</sup>. Overall, nearly three quarters of schools (73%) that completed the survey felt that their school would not be able to maintain their current physical activity and after school offer without the funding. Schools with higher free school meals eligibility were identified as being the worst affected if the Primary PE and Sport Primary premium was not renewed, showing the reliance placed on the additional funding to support their children to be active, and in particular helping young people to learn to swim. This funding is currently only available for primary schools.

#### The gender gap between girls' and boys' activity levels has returned.

The gender gap between girls' and boys' activity levels has returned with 45% of girls achieving 60 minutes of activity a day compared to 50% of boys<sup>6</sup>. The proportion of girls who like PE falls with age<sup>72</sup>. Five in ten girls say they used to be 'sporty' compared to three in ten boys – girls are more likely to stop feeling sporty after primary school than boys and this influences how active they are in the future<sup>73</sup>.

Girls have seen no recovery in physical activity enjoyment, a key indicator of longer term engagement, and levels remain below pre-pandemic<sup>6</sup>. Girls in year 7-11 have also seen a further drop in the proportion strongly agreeing that they understand why exercise and sports are good for them. In contrast, boys have seen this recover to pre-pandemic levels. Girls are also more likely to report lower levels of wellbeing, with secondary aged boys reporting better wellbeing than girls on all measures.

Girls report that they experience more barriers to participating in sport and physical activity<sup>75</sup>. Youth Sport Trust Girls Active data shows boys report greater confidence to take part in sport and physical activity compared to girls, regardless of activity levels. 30% of girls cite lack of confidence as a barrier to taking part in PE, school sport and physical activity at school<sup>43</sup>. Data collected in Wales also found that girls reported lower activity levels and lower confidence to try new sports<sup>30</sup>.

Girls are likely to feel influenced by negative gender stereotypes, with 71% of girls agreeing that gender stereotypes hold them back at school<sup>52</sup>.

Recent research exploring the impact of periods on girls conducted by Swansea University found that teachers felt the menstrual cycle affected participation in PE, confidence, school attendance, attitudes and behaviour<sup>76</sup>. 'When I have my period' was also the biggest barrier to PE, school sport and physical activity at school cited by secondary school aged girls<sup>43</sup>.

Outside of school, girls also face barriers to informal physical activity and play. Twice as many girls as boys feel unsafe exercising in their local park, with many being worried about harassment and anti-social behaviour<sup>73</sup>. Girls are also less likely to know what types of exercise to do in parks compared to boys<sup>73</sup>.

## Young people in Alternative Provision Settings experience even more barriers to PE, school sport and physical activity.

Permanent exclusions from schools primarily happen as a result of continued disruptive behaviour<sup>77</sup>. Young people within alternative provision environments such as Pupil Referral Units (PRUs), are more likely to be male, eligible for free school meals and have special educational needs<sup>78</sup>. The highest rate of permanent exclusions is among those pupils who have special educational needs but no education health plan (EHC)<sup>77</sup> suggesting that there is insufficient support for these pupils at present.

There is a general gap in the research evidence looking at PE within alternative provision settings<sup>53</sup> and therefore there is limited evidence on the impact of PE on young people in these settings. However, recent research was commissioned by the Youth Sport Trust aimed to develop an understanding of what PE looks like in an alternative provision setting<sup>53</sup>. This research found that although 90% of settings had some form of PE, only 78% said PE was compulsory and only 57% had a specialist PE teacher. The biggest barrier to was found to be space, with only 57% of settings reporting having access to an outdoor playground. A further 51% did not have access to a dedicated indoor space for PE. Additional barriers identified included lack of teacher confidence and competence, and challenging pupil needs and abilities.

#### Those with Special Educational Needs and Disabilities are less active.

Just under 1.5 million pupils in England have special educational needs (SEND), an increase of 77,000 from 2021<sup>79</sup>. The numbers of pupils with an Education, Health and Care (EHC) plan and the numbers of pupils with SEND support have also increased<sup>78</sup>. The CMO guidelines for disabled children and young people state that for good health benefits, young people should do 20 minutes of physical activity per day<sup>80</sup>.

Research from Activity Alliance shows that disabled children's activity levels decrease significantly as they get older<sup>54</sup>. Activity levels for disabled and non-disabled children are similar when they first start school. However, by age 11, disabled children are less likely to be 'active' or 'fairly active'. The gap widens more notably by the time they are 16 years old.

Young people living with a disability or long term health condition are less likely to have positive attitudes towards physical activity (attitudes which lead to valuing and taking responsibility for engagement in physical activity for life) than those without<sup>6</sup>. The decline in positive attitudes with age is greater for those with a disability or long term health condition<sup>6</sup>. Disabled girls and young women are more likely to feel insecure and experience a lack of confidence as a barrier to taking part in sport and physical activity compared to those who are not disabled<sup>52</sup>.

Children with disabilities are less likely to enjoy PE and feel less confident to take part<sup>54</sup>. Research from Youth Sport Trust found that there is a lack of confidence and competence of mainstream secondary teachers to deliver inclusive PE to children with special educational needs and disabilities<sup>81</sup>. Children with disabilities are also twice as likely to be lonely compared to their non-disabled peers and are more likely to feel they have no one to talk to, to feel left out and to feel alone<sup>82</sup>. Parents of children with disabilities were more likely to report that their child has mental health and wellbeing challenges at school<sup>83</sup>.

#### Young people from certain ethnic backgrounds are less active

Children and young people with Black, Asian and Other ethnicities are the least likely to be active<sup>6</sup>. The proportion of Black boys being active remains 7.7% lower than prepandemic<sup>6</sup>. The National Childhood Measurement Programme continues to see Black children having the highest obesity prevalence at both reception and year 6<sup>37</sup>. Children from Black and Minority Ethnic groups are also more likely to be living in poverty<sup>57</sup>.

Research from both the UK and USA finds that those from Ethnically Diverse communities, including Black and Asian ethnicities, experience more barriers to participation in regular physical activity<sup>84,85</sup>. Both studies found that barriers included cultural norms, environmental challenges, and lack of access to appropriate opportunities.

#### What's needed

There is a real danger that inequal access of opportunity – and consequently participation – exacerbates inequalities across society. There must be a relentless focus on removing barriers that prevent young people from being active. Key to this is understanding which groups are particularly affected by inequal access of opportunity, and acting in response to the challenges they identify, with resources and expertise used to level the playing field. We need to develop active environments and communities, providing spaces and places for all young people to play and be active both inside and outside formal education settings. We must also celebrate and build on the power of sport to bring people from different backgrounds together. We should strive to develop the confidence, teamwork and leadership skills that participation instils within young people and channel this potential to be a driver of social change.

## Digital distractions

## **Digital distractions**

We are living in a digital age where technology and online connectivity is the norm. This is not only leading to a general increase in screen time and resulting sedentary behaviour, but can sometimes contribute to the social and emotional issues faced by young people. Balance in the digital age is essential to maintaining a healthy and happy childhood – balance of time on and off line, balance of activities inside and outside, and balance of digital interaction and face to face interaction.

of parents believe that children are spending too much time online and not enough time with each other in person<sup>32</sup> OVER **3 in 5** parents believe that digital distractions mean that their children are spending less time being active<sup>32</sup>

**45%** of young people would like

to see more use of new technology in PE lessons<sup>33</sup>

**400** of 7-8 year olds and **38% of 9-11 year olds** agree they spend more time online or watching TV than they do talking to their family<sup>86</sup>

29 – Youth Sport Trust: PE and School Sport – The Annual Report 2023

## **Digital distractions**

The COVID-19 pandemic has accelerated changes to our screen habits. Data from both the UK<sup>87</sup> and USA<sup>88</sup> shows that screen time increased for children during the pandemic. Whilst the high peaks reported during lockdowns were not sustained, current levels are still elevated.

Evidence suggests there may be negative associations between excessive screen time and a number of detrimental health outcomes<sup>89</sup>. These include associations with poor sleep, increased sedentary behaviour<sup>90,91</sup>, as well as feeling unsafe online<sup>92</sup>.

Most parents (78%) believe that children are spending too much time online and not enough time with each other in person<sup>32</sup> and 4 in 10 parents say that they struggle to control their children's screen time<sup>93</sup>.

Parents find it hard to balance their children's screen time with activity levels. The majority (77%) of parents believe that young people are spending too much time sitting and not enough time being active and over three in five (62%) believe that digital distractions mean that their children are spending less time being active<sup>32</sup>.

#### Balancing the demands of a digital age

Technology is part of our everyday lives. Whilst it brings some challenges, there are potential positive impacts too. Both parents and children identify positive benefits of being online, especially in relation to learning and to building and maintaining friendships<sup>93</sup>. Despite their concerns about online activity, 80% of parents feel being online has been important for their child to learn new skills<sup>94</sup>.

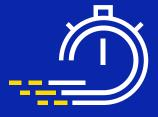
Children see playing video games as a way to socially connect with their friends – the latest media use and attitudes report from Ofcom found 55% of children aged 8-17 used video games as a way of playing with people they knew and 47% used them as a way to chat with people they knew, boosting their social wellbeing<sup>95</sup>.

Almost half (45%) of young people would like to see greater use of new technology in PE lessons<sup>33</sup>. A recent systematic review<sup>96</sup> exploring the influence of online physical activity interventions found that there is rationale for online interventions to support children and young people's engagement with physical activity, in particular through gamification and personalised learning. The studies reported positive impacts on physical activity levels, emotions, attitudes and motivations towards physical activity.

## **Digital distractions**

#### What's needed

Digital technology has transformed modern society and the digital age is here to stay. For young people – as with society more broadly – it comes with both challenges and opportunities. Concerns parents have about the impact of digital lifestyles are valid, and action needs to be taken to provide young people with information about how they can be both digitally active and healthy, as well as safe online. Keeping pace with technological developments is challenging but we must prioritise wellbeing in the digital domain. However, we need to challenge the mindset that sees being online or offline as diametrically opposed, and understand many people are both simultaneously. Digital can inform and connect in truly transformative ways, and for some young people being online and being active will go hand-in-hand. We should aspire to use technology to build more active lifestyles, harnessing the potential of the digital age to help increase physical activity for young people and embedding it within their lifestyles.



In England, PE hours have fallen in the last decade – a reduction of 11.1% from 326,277 to 290,033 since 2011<sup>97</sup>

## **ہے۔** ا

**The number of PE teachers in England has declined** in the last 10 years from 26,005 in 2011 to 23,708, a fall of 8.8%<sup>97</sup>

**52%** 

Whilst around half of practitioners feel that PE, school sport and physical activity are seen as priorities within their schools, a quarter (26%) disagree or strongly disagree that this is the case for their schools<sup>98</sup>

# around **3 in 5**

**teachers** (61%) said that they thought schools are recommended to provide at least 30 minutes of physical activity a day<sup>34</sup>

Through the delivery of high quality PE, ensuring a varied offer and by providing positive experiences of movement and physical activity, schools can influence a child's enjoyment and physical literacy, which in turn can influence their future engagement and participation.

PE has been shown to deliver a range of positive outcomes beyond overt physical benefits. These include improved social benefits (cooperation, problemsolving, leadership, behaviour), improvements to attitude (enjoyment, motivation, autonomy, and self esteem) and cognitive outcomes (attention, concentration, academic outcomes, creativity, decision making, learning and memory). Effects are enhanced when PE is given sufficient dedicated time, delivered by well-trained teachers and structured to teach beyond activities which expend energy<sup>99</sup>.

The English National Curriculum states that every young person is entitled to experience high quality PE. Ofsted goes further, arguing that 'High quality PE is a physical and cultural entitlement'<sup>100</sup>. The Department for Education recommends that schools should be providing 2 hours of PE a week.

UK public health guidance states that 30 minutes of physical activity should be provided each day during schooltime to help children achieve the physical activity guidelines<sup>27</sup>. However, among teachers and parents, awareness of this varies which may be curtailing its implementation in schools:

- Around three quarters of all parents think schools are recommended to provide at least 30 minutes of physical activity a day, 73% think this for primary schools and 74% for secondary schools<sup>32</sup>.
- **Around 3 in 5 teachers** (61%) said that they think schools are recommended to provide at least 30 minutes of physical activity a day<sup>34</sup>.
  - There is variation between primary and secondary school teachers with three quarters (75%) of primary school teachers thinking it was 30+ minutes compared to under half (47%) of secondary school teachers.
- **Around a fifth of all teachers** (18%) think that there is no minimum recommendation (11% primary and 25% secondary)<sup>34</sup>.

While PE is a foundation subject in the English National Curriculum and included at all 4 key stages, the quality and quantity of provision varies greatly.

High quality PE starts with teacher training. Current primary teacher initial training does not sufficiently prepare primary school teachers to teach PE<sup>101</sup>, with teacher training courses having only limited time allocated to learning how to deliver PE. As a result, primary class teachers often lack the confidence and understanding of the subject. This likely will contribute to sub-optimal experiences for pupils.

In secondary schools PE teachers are increasingly redeployed elsewhere in the curriculum. Despite the existence of GCSE PE and BTEC Sports Studies and Sports Science, not all students will have the opportunity to take these subjects or will chose to study them. Currently, the assessment, benchmarking and tracking of pupil progress within PE is inconsistent. This means a child can experience PE every year of their school life without having any tangible evidence of their learning and development which in turn undermines the value and importance of the subject within a crowded curriculum. It is possible that this can reinforce views that PE is a less important subject.

In terms of physical activity and school sport there are some good news stories with the reach and impact of the Daily Mile<sup>26</sup> and School Games<sup>102</sup>, however shorter lunchtimes, a lack of outdoor space and sports facilities and an increasing trend towards paid-for after school clubs can all have a negative impact on overall provision.

#### The importance of physical literacy in relation to PE, school sport and physical activity

Parental attitudes towards PE and their understanding of physical literacy are important as they will impact on the importance parents place on the subject, their interest in their child's progress in PE and their child's involvement in physical activity and sport in the extra-curricular programme. Following work in Wales and Ireland, Sport England is looking to establish a consensus which aims to develop a shared understanding of physical literacy in order to ensure all children and young people have positive experiences of being active. This work is key in developing a shared understanding to help build stronger efforts to adopt, support and promote physical literacy in practice within schools, the community and home. Previous research conducted by the Youth Sport Trust found that 61% of parents do not understand what is meant by the term physical literacy, although once they had it explained, 70% said that they thought it was as important to their children as their language literacy or numeracy skills<sup>40</sup>. This reinforces the need for the work being led by Sport England.

#### The value of PE in schools

Although PE is valued by many it is not always prioritised in schools, despite awareness of the benefits. A recent study exploring the concept of PE as a core subject within a large academy trust found timetabling was identified as the biggest challenge, with 24% of respondents noting that PE had already lost time to make space for other subjects<sup>103</sup>. Research by the Youth Sport Trust found that only 52% of practitioners feel that PE, school sport and physical activity are seen as priorities within their schools with 26% of survey respondents disagreeing or strongly disagreeing that this is the case for their schools<sup>98</sup>. Other factors that influence the amount of core PE in secondary schools include prioritisation and competition with core subjects as well as senior leader perceptions and value of PE<sup>98</sup>.

Deprioritisation over time has resulted in a reduction in PE hours taught over the past decade. A desk research approach by researchers from China and Shanghai concluded that PE has been 'side lined since the end of the twentieth century'<sup>104</sup>. Overall, PE hours are still significantly lower than 10 years ago – a reduction of 11.1% from 326,277 to 290,033 since 2011. This overall reduction is mainly driven by a reduction in PE hours for KS4 – down 20% in the last 10 years<sup>97</sup>. In this same time period the number of PE teachers has reduced in England by 8.8%<sup>97</sup>.

Positively though in England, we have seen a small increase in PE hours since 2019/20, by a total of 9,308 hours. However, in this same time period, hours of English and Maths have increased at considerably higher rates, with 27,277 hours of English and 26,409 hours of Maths this year<sup>97</sup>. Schools in Wales have also seen a slight decrease on the average minutes of curriculum PE a week from 99 minutes in 2018 to 93 minutes in 2022 for primary schools. For secondary schools it has decreased from 95 minutes to 93 minutes<sup>30</sup>.

Even for those schools offering 2 hours of PE a week, valuable time can be lost in changing and setting up, which can mean that less time is available for learning or activity a week<sup>105,106</sup>. Evidence suggests only around 40.5% of a PE lesson is spent doing moderate to vigorous physical activity<sup>107</sup>.

Outside of curriculum PE, schools provide opportunities for extra-curricular sports activities but a survey conducted with practitioners in the UK in 2022 by the Youth Sport Trust found that the amount of extra-curricular PE decreases as pupils get older<sup>98</sup>.

Nonetheless, despite such challenges, some progress has been made and there are positive signs of change. Nearly three quarters of state-funded secondary schools in England have benefitted from the Secondary Teacher Training programme which is a National Lottery funded programme working with the Association for Physical Education, the Youth Sport Trust, Activity Alliance, and the Teaching Schools Council. The overarching aim of the programme is to address concerns around young people's attitudes towards sport and physical activity by upskilling PE teachers. A recent evaluation found that 45% of students reported enjoying PE more this year than compared to the previous year<sup>108</sup>. Confidence and competence of staff to deliver better quality inclusive physical activity has also increased as a result of the programme.

In March 2023, the UK Government announced over £600 million of funding to support primary school physical activity and sport alongside an additional £22 million of funding for the national network of 450 School Games Organisers.

#### Parents' attitudes towards PE and school sport

65% of parents feel that pupil's wellbeing is likely to be better in schools which prioritise sport, PE and physical activity, a significant rise from 2022 (55%)<sup>32</sup>. There is a corresponding increase in the number of parents that would look to choose a school with a strong focus on PE and school sport (from 13% in 2022 to 18% this year)<sup>32</sup>.

Parents see schools as playing a key role in helping their children be active, with 82% of parents agreeing that schools should be ensuring that every child is active for at least 30 minutes a day<sup>32</sup>. Over a third of parents (34%) believe that children should get more time for sport and play during the school day with 29% calling for more time for sport and play in extracurricular time<sup>32</sup>. A large proportion (69%) of parents feel that PE should be a core subject on the National Curriculum, and 78% of parents believe that schools should provide at least 2 hours of PE a week to every child<sup>32</sup>.

#### What's needed

There is an urgent need to elevate the status of PE, physical activity and sport within schools. Teachers, parents and government are all agreed that schools have a key role to play in supporting young people to be active, but PE can often lose out when up against other competing priorities. Lessons could be learned from the new curriculums in Scotland and Wales which position PE within a more holistic context, with physical and mental wellbeing at the heart. Schools provide a means to support children to develop habits to keep them active throughout their lives and we cannot let this vital opportunity slip by. To capitalise on this potential, both schools and teachers must be given the skills, resources and confidence needed to make young people's physical activities fun and inspiring. Our approach to the education system should reflect the value of active lifestyles, ensuring that rather than a 'nice-to-have,' we put taking part in physical activity and learning about why being active is so important at the very heart of young people's learning.



### What next?

As this report demonstrates, young people's physical and mental wellbeing is in crisis, struggling to recover to pre-pandemic levels and exacerbated by ongoing cost of living concerns. The response to this crisis needs to be bold and transformative; a return to business as usual will not suffice.

Throughout this report, we have touched upon the scale and scope of the action needed. It isn't enough for us to merely state that young people should be more active. Instead, we need to reflect on the current situation and embrace the need for a broader response which acknowledges physical activity is one component of a healthy and happy childhood.

On that single area, however, we must continue to be vocal. As shown throughout this report, young people gain enormously from being active, and the benefits are not limited to physical health alone. We will continue to make the case that all children should be supported to be active, and that action should be taken to ensure that opportunities should be embedded across daily life and tailored to meet different interests so that there is something for everyone.

But increasing levels of activity in isolation will not go far enough, without a broader assessment of the way that we support young people to manage their wellbeing at every stage. No organisation alone has a single approach that will fix the challenges that we have identified. It is incumbent on those striving to improve the lives of young people to work together, to pool our knowledge and determine how we can generate the transformational change we need to see.

As we move towards the next general election there is a desire across the board for practical policy ideas that will make an impact. We intend to use our insights and experience to work in tandem with young people and other organisations to contribute to the policy debate and call for change over the months ahead. We are ambitious about young people's future, and determined to build a system that is supportive and empowering, enabling this and future generations to live happier and healthier lives, and reach their full potential. We hope that you will join us in our mission.

## **Further reading**

The Youth Sport Trust Knowledge Bank contains key statistics and evidence about young people and physical activity, play and sport.

www.youthsporttrust.org/news-insight/knowledge-bank

 World Health Organisation.
 (2022) Global status report on physical activity 2022.

2 – UK Chief Medical Officer Physical Activity Guidelines (2019).

3 – World Health Organisation (2022) Physical Activity factsheet. <u>https://</u> www.who.int/news-room/factsheets/detail/physical-activity

4 – Rangul, V., et al., (2012). Is physical activity maintenance from adolescence to young adulthood associated with reduced CVD risk factors, improved mental health and satisfaction with life: the HUNT Study, Norway. International Journal of Behavioral Nutrition and Physical Activity, 9(1), pp.1–11.

5 – Larrinaga-Undabarrena, A, et al.(2023) Physical Activity Levels and Sleep in Schoolchildren (6–17) with and without School Sport. Int. J. Environ. Res. Public Health, 20, 1263. <u>https://</u> doi.org/10.3390/ijerph20021263

 6 – Sport England. (2022) Active Lives (Children and Young People) Survey 2021-22.

7 – Recchia, F., et al (2023) Physical Activity Interventions to Allevite Depressive Symptoms in Children and Adolescents. A systematic Review and Meta-Analysis. JAMA Pediatr, 177(2) 132-140 doi:10.1001/ jamapediatrics.2022.5090.

8 – Hoffmann, M.D., Barnes, J.D.,
Tremblay, M.S. and Guerrero, M.D.,
(2022). Associations between organized sport participation and mental health difficulties: Data from over
11,000 US children and adolescents.
PLoS one, 17(6), p.e0268583.

9 - Kracht, C.L., Pochana, S.S. and Staiano, A.E., (2023). Associations Between Moderate to Vigorous Physical Activity, Sedentary Behavior, and Depressive Symptomatology in Adolescents: A Prospective Observational Cohort Study. Journal of Physical Activity and Health, 20(3), pp.250-257.

10 – Jones, G., et al., (2020) Is "school sport" associated with school belongingness? Testing the influence of school sport policy, Sport Management Review, Volume 23, Issue 5, 2020 **11** – Social Mobility Commission (2019) An Unequal Playing Field: Extra-Curricular Activities, Soft Skills and Social Mobility.

12 – Centre for sport, physical education and activity research (spear). (2021) Active Recovery Curriculum <u>https://www.</u> youthsporttrust.org/media/4dxlvek5/ spear-cccu-arc-evaluation-report. pdf?id=a4m3z000004cUaNAAU&o rder=1&\_ga=2.74316626.11329231

**13** – Youth Sport Trust (2022) Evidence paper: PE & Attainment <u>https://</u> www.youthsporttrust.org/media/ zyyo133r/pe-and-attainmentevidence-paper-january-2022.pdf

14 – Agnafors, S., Barmark, M. and Sydsjö, G., (2021). Mental health and academic performance: a study on selection and causation effects from childhood to early adulthood. Social psychiatry and psychiatric epidemiology, 56, pp.857-866.

**15** – Vasilopoulos F& Ellefson MR (2021) Investigation of the associations between physical activity, selfregulation and educational outcomes in childhood. PLOS ONE 16(5): e0250984. <u>https://doi.</u> org/10.1371/journal.pone.0250984

**16** – Marques, A., Corrales, F.R.G., Martins, J., Catunda, R. and Sarmento, H., (2017). Association between physical education, school-based physical activity, and academic performance: a systematic review. Retos: nuevas tendencias en educación física, deporte y recreación, (31), pp.316-320.

17 – Norris E, van Steen T, Direito A, et al (2020) Physically active lessons in schools and their impact on physical activity, educational, health and cognition outcomes: a systematic review and meta-analysis. British Journal of Sports Medicine 54:826-838.

**18** – Boat, R.; Cooper, S.B.; Carlevaro, F.; Magno, F.; Bardaglio, G.; Musella, G.; Magistro, D. (2022) 16 Weeks of Physically Active Mathematics and English Language Lessons Improves Cognitive Function and Gross Motor Skills in Children Aged 8–9 Years. Int. J. Environ. Res. Public Health, 19, 16751. https://doi.org/10.3390/ijerph192416751 19 – Drozdowska, A., et al (2022) Cross-sectional association between level of school sports and different cognitive parameters in schoolchildren, considering multiple covariates. Mind, Brain, and Education 16: 139–148. https://doi.org/10.1111/mbe.12321

20 – Owen, K.B., Parker, P.D., Van Zanden, B., MacMillan, F., Astell-Burt, T. and Lonsdale, C., (2016). Physical activity and school engagement in youth: a systematic review and meta-analysis. Educational Psychologist, 51(2), pp.129-145.

**21** – Eime RM, Young JA, Harvey JT, et al. (2013) A systematic review of the psychological and social benefits of participation in sport for children and adolescents: Informing development of a conceptual model of health through sport. International Journal of Behavioral Nutrition and Physical Activity 10: 98.

22 – Harris, H., et al., (2018), Impact of Coordinated-Bilateral Physical Activities on Attention and Concentration in School-Aged Children, BioMed Research International, vol. 2018, Article ID 2539748, 2018. <u>https://</u> doi.org/10.1155/2018/2539748

23 – Daly-Smith A J, Zwolinsky S, McKenna J, et al. (2018) Systematic review of acute physically active learning and classroom movement breaks on children's physical activity, cognition, academic performance and classroom behaviour: understanding critical design features. BMJ Open Sport & Exercise Medicine;4:e000341. doi:10.1136/ bmjsem-2018-000341.

24 – Williams R,A, et al., (2020) Effect of football activity and physical fitness on information processing, inhibitory control and working memory in adolescents. BMC Public Health. 14;20(1):1398. doi: 10.1186/s12889-020-09484-w.

**25** – Donnelly, J., et al (2016) Physical Activity, Fitness, Cognitive Function, and Academic Achievement in Children, Medicine & Science in Sports & Exercise: Volume 48 – Issue 6 – p 1197–1222.

26 – Hatch, LM, et al., (2021) The Daily Mile<sup>™</sup>: Acute effects on children's cognitive function and factors affecting their enjoyment. Psychology of Sport and Exercise, Volume 57, 102047, ISSN 1469-0292, <u>https://doi.</u> org/10.1016/j.psychsport.2021.102047

**27** – Public Health England (2020) What works in schools and colleges to increase physical activity?

**28** – Frontier Economics (2022) Estimating the full costs of obesity https://www.frontier-economics. com/media/5094/the-full-costof-obesity-in-the-uk.pdf

**29** – McDaid, D., and Park, A, (2022) The economic case for investing in the prevention of mental health conditions in the UK <u>https://www.mentalhealth.org.</u> <u>uk/sites/default/files/2022-06/MHF-</u> Investing-in-Prevention-Full-Report.pdf

**30** – Sport Wales (2022) School Sport Survey, State of the Nation 2022. https://www.sport.wales//files/4726c c7e1cb672efe0e1fb6ed9560256.pdf

**31** – Scottish Government (2023) The Scottish Health Survey 2021 – Volume 1: main report.

**32** – YST/YouGov Plc, 23rd-24th March (2023), PE and School Sport Survey online surveys, weighted and are representative of all UK adults (aged 18+): All findings for parents of children aged 18 or under. Parent survey: Total sample size 4549 adults, of which 1,033 parents of children aged 18 and under. GB survey: Total sample size was 2310 adults, of which 566 parents of children aged 18 and under.

**33** – Youth Sport Trust/Foresight Factory. (2021). The Class of 2035.

**34** – YST/Teacher Tapp (2023) Survey. Sample of over 8,000 teachers, March 2023.

**35** – UK Chief Medical Officer Physical Activity Guidelines (2019).

**36** – Jago, R. et al. (2023) Short and medium-term effects of the COVID-19 lockdowns on child and parent accelerometer-measured physical activity and sedentary time: a natural experiment' International Journal of Behavioural Nutrition & Physical Activity. **37** – NHS Digital (2022) National Child Measurement Programme England, 2021/22 school year.

**38** – Public Health Wales NHS Trust (2021) Child Measurement Programme for Wales 2018/19.

**39** – Safe Food (2022) Public acceptability of policies to address obesity.

**40** – Youth Sport Trust (2022) PE and School Sport Survey, <u>https://</u> www.youthsporttrust.org/media/ imyc5wgb/yst-yougov-pe-andschool-sport-research.pdf

41 – Youth Sport Trust (2021) Wellbeing Survey <u>https://www.youthsporttrust.</u> org/media/fvuhgb3n/wellbeingsurvey-february-2021.pdf

**42** – Royal College of Paediatrics and Child Health (2020) State of Child Health 2020.

**43** – Youth Sport Trust (2022) Girls Active: National Report for Girls' Data 2021/22.

**44** – Youth Sport Trust (2021) Girls Active: National Report for Girls' Data 2020/21.

45 – The Children's Society (2022). Good Childhood Report.

**46** – Lewis, K., (2014) Pupils' and teachers' experiences of school based physical education: a qualitative study. BMJ Open doi: 10.1136/bmjopen-2014-005277.

**47** – Collison, L. G. , et al,. (2022). Children's voices in physical activity research: A qualitative review and synthesis of UK children's perspectives. International Journal of Environmental Research and Public Health, 19(7), [3993]. https://doi.org/10.3390/ijerph19073993

**48** – NHS Digital (2022) Mental Health Referrals <u>https://digital.nhs.uk/</u> <u>supplementary-information/2023/</u> mental-health-referrals-bymonth-and-by-year-updated

**49** – School Health Research Network (2021) Student Health and Wellbeing in Wales: Key findings from the 2021 School Health Research Network Primary School Student Health and Wellbeing Survey. 50 – NHS Digital (2022) Mental Health of Children and Young People in England 2022 - wave 3 follow up to the 2017 survey <u>https://digital.nhs.uk/</u> <u>data-and-information/publications/</u> <u>statistical/mental-health-of-children-</u> <u>and-young-people-in-england/2022-</u> follow-up-to-the-2017-survey

**51** – Department for Education (2023) State of the Nation 2022: children and young people's wellbeing.

**52** – Girl Guiding (2022) Girls' Attitudes Survey 2022.

**53** – Leeds Beckett University (2022) The role and value of physical education and sport in alternative provision schools.

**54** – Activity Alliance (2020) My Active Future, Including every child.

**55** – The Prince's Trust (2022) Natwest Youth Index.

**56** – Sport England (2023) Activity Check-In. Focus on – the impact of cost of living.

**57** – Francis-Devine B., (2023) Poverty in the UK: Statistics.

58 – Department for Education (June, 2022) School Census data https://explore-education-statistics. service.gov.uk/find-statistics/schoolpupils-and-their-characteristics

59 – Children's Commissioner (2022) Family and its protective effect, part 1. Of the Independent Family Review, September 2022.

**60** – Barnardo's (2023) A crisis on our doorstep.

**61** – Survation (2023) Cost of Living Takes a Heavy Toll on British Children.

**62** – Riley, K., Coates, M., Allen, T., (2020) Placed and Belonging in school: Why it matters today. A research-based Inquiry undertaken by the Art of Possibilities and UCL, Institute of Education.

**63** – Tandon PS, Kroshus E, Olsen K, et al. (2021) Socioeconomic inequities in youth participation in physical activity and sports. International Journal of Environmental Research and Public Health 18(13): 6946.

**64** – Natural England (2022) The Children's People and Nature Survey for England 2022 Update.

**65** – National Youth Agency (2021) Initial Summary of Findings from the National Youth Sector Census.

**66** – Sulz et al, (2022) The health and educational impact of removing financial constraints for school sport. European Physical Education Review, 29(1) <u>https://doi.</u> org/10.1177/1356336X221104909

**67** – Association of School and College Leaders (2022) ASCL Funding Survey October 2022.

68 – Confederation of School Trusts (2022) Unplanned and unfunded costs risks half of trusts in deficit within two years <u>https://</u> cstuk.org.uk/news-publications/ press-releases/unplanned-andunfunded-costs-risks-half-of-trustsin-deficit-within-two-years/

**69** – Pro Bono Economics (2022) Stopping the spiral. Children and young people's services spending 2010-11 to 2020-21.

**70** – Department for Education (2019) Primary PE and Sport Premium Survey, July 2019.

71 – Youth Sport Trust (2023) Primary PE and Sport Premium Research <u>https://</u> www.youthsporttrust.org/news-insight/ research/at-what-cost-primary-peand-sport-premium-research-report

72 – Women in Sport (2022) Reframing Sport for Teenage Girls: Tackling teenage disengagement <u>https://</u> womeninsport.org/wp-content/ uploads/2022/03/Tackling-Teenage-Disengagement-March-2022.pdf

**73** – Yorkshire Sport Foundation and Women in Sport (2022) Make Space for Us. Insight Report.

74 – Sport England. (2022) Active Lives (Children and Young People) Survey 2021-22.

**75** – Youth Sport Trust (2019) Girls Active 2017-19 <u>https://www.youthsporttrust.</u> org/news-insight/research/girlsactive-2019 76 – Brown, N., et al (2022) Teachers' perceptions and experiences of menstrual cycle education and support in UK schools. Frontiers in Global Women's Health <u>https://doi.org/10.3389/</u> fgwh.2022.827365

77 – Permanent exclusions and suspensions in England, Government Statistics, November 2022 <u>https://</u> <u>explore-education-statistics.service.</u> <u>gov.uk/find-statistics/permanent-and-</u> fixed-period-exclusions-in-england

78 – Schools, pupils and their characteristics. Government Statistics, June 2022 <u>https://explore-education-</u> statistics.service.gov.uk/find-statistics/ school-pupils-and-their-characteristics

79 – Special educational needs in England. Government Statistics, June 2022 https://explore-educationstatistics.service.gov.uk/find-statistics/ special-educational-needs-in-england

**80** – UK Physical Activity for Disabled Children and Disabled Young People Guidelines (2022).

**81** – Loughborough University (2020) Inclusion 2020 Evaluation: Final Report.

**82** – Activity Alliance (2022) Annual Disability and Activity Survey 2021-22.

**83** – The Centre for Education and Youth (CfEY) & Parentkind (2022) Parent Voice Report 2022.

**84** – Trigwell, J., et al. (2015) Parental views of children's physical activity: a qualitative study with parents from multi-ethnic backgrounds living in England. BMC Health.

85 – Bantham et al., (2021) Overcoming barriers to physical activity in underserved populations. Progress in Cardiovascular diseases <u>https://</u> doi.org/10.1016/j.pcad.2020.11.002

86 – Start Rite and Child Wise (2015) Research with School Children <u>http://</u> <u>www.start-rite.co.uk/wp-content/</u> uploads/2015/07/HERE.pdf **87** – Salway, R., Walker, R., Sansum, K. et al. (2023) Screen-viewing behaviours of children before and after the 2020–21 COVID-19 lockdowns in the UK: a mixed methods study. BMC Public Health 23, 116. <u>https://doi.</u> org/10.1186/s12889-023-14976-6

**88** – Hedderson MM, Bekelman TA, Li M, et al. (2023) Trends in Screen Time Use Among Children During the COVID-19 Pandemic, July 2019 Through August 2021. JAMA Netw Open. 6(2):e2256157. doi:10.1001/ jamanetworkopen.2022.56157.

**89** – Stiglic N, Viner RM. (2019) Effects of screentime on the health and well-being of children and adolescents: a systematic review of reviews. BMJ Open. 9(1):e023191.

90 – Lissak G. (2018) Adverse physiological and psychological effects of screen time on children and adolescents: literature review and case study. Environ Res. 164:149–57. 10.1016/j.envres.2018.01.015.

91 – Trott, M., et al (2022) Changes and correlates of screen time in adults and children during the COVID-19 pandemic: A systematic review and meta-analysis. The Lancet, Discovery Science DOI: <u>https://doi.</u> org/10.1016/j.eclinm.2022.101452

**92** – Welsh Government (2022) Wellbeing of Wales 2022: children and young people's wellbeing.

**93** – Ofcom (2022) Children and Parents: Media Use and Attitudes.

94 – Internet Matters (2022) Children's Wellbeing in a Digital World: Index Report 2022.

**95** – Ofcom (2023) Children and Parents: Media Use and Attitudes.

96 – Goodyear, V. et al., (2023) The influence of online physical activity interventions on children and young people's engagement with physical activity: a systematic review. Physical Education and Sport Pedagogy, 28 1 94-108.

97 – School Workforce in England, Government Statistics, June 2022 https://explore-education-statistics. service.gov.uk/find-statistics/ school-workforce-in-england

98 – Youth Sport Trust (2022) PE Provision in Secondary Schools <u>https://</u> ystcms.youthsporttrust.org/media/ d4rehwgq/secondary-pe-state-ofthe-nation-november-2022.pdf

**99** – Ramires V, et al, (2022) Physical Education for Health Among Schoolaged children and Adolescents: A scoping Review of Reviews. J Phys Act Health doi: 10.1123/jpah.2022-0395.

**100** – Ofsted (2022) Ofsted Research review series: PE 2022.

**101** – Dely L. E, et al., (2013) From PE experiences to PE teaching practices? Insights from Scottish primary teachers' experiences of PE, teacher education, school entry and professional development, Sport, Education and Society, 18:6, 749-766, DOI: 10.1080/13573322.2011.609165.

**102** – School Games. Benefits of the School Games. Accessed: <u>https://www.</u> yourschoolgames.com/about/benefit

**103** – Loughborough University, AfPE and Edinburgh University (2022) Scoping the potential of PE as a core subject: challenges, opportunities and need for support.

104 – Habyarimana, J, Tugirumukiza, E., & Zhou, K (2022) Physical Education and Sports: A backbone of the Entire Community in the Twenty-First Century Int. J. Environ. Res. Public Health 2022, 19(12), 7296; <u>https://</u> doi.org/10.3390/ijerph19127296

**105** – Ofsted (2018) Obesity, healthy eating and physical activity in primary schools.

**106** – Powell, E., et al. (2019) We have to wait in a queue for our turn quite a bit: examining children's physical activity during primary physical education lessons'. European Physical Education Review, Volume 25, 2019, pages 929 to 948. **107** – Hollis, JL, et al. (2016) A systematic review and meta-analysis of moderateto-vigorous physical activity levels in elementary school physical education lessons. Preventive Medicine, Volume 86, 2016, pages 34 to 54.

**108** – Sheffield Hallam University (2023). Sport England Secondary Teacher Training Programme. A new era for PE, School Sport and Physical Activity? Secondary Teacher Training Programme. Final Report.

**109** – Northern Ireland Statistics and Research Agency (2019) Findings from the Young Persons' Behaviour and Attitudes Survey 2019.



SportPark Loughborough University 3 Oakwood Drive Loughborough Leicestershire LE11 3QF

01509 226600 info@youthsporttrust.org www.youthsporttrust.org @YouthSportTrust Registered charity number **1086915** Registered company number **4180163**